





# Agenda

- Results Highlights
- Financial Review
- Energy Conservation & Emission Reduction
- Business Review
  - Business Overview
  - Corporate Positioning

🧿 Q & A

### Appendix – Project Summary



# Results Highlights



中國光大國際有限公司 China Everbright International Limited (股份編號 Stock code: 257)

## Results Highlights (1)

- Continued to register substantial growth in profit
  - Profit attributable to equity shareholders was HK\$605 million, increased by 72%
  - Basic earnings per share was HK16.46 cents, increased by 71%
  - ▶ Interim dividend of HK3 cents per share, increased by 50%
  - Unswervingly share the success of growth and development with shareholders



## **Results Highlights (2)**

- Achieved remarkable results in market expansion
  - Up till now, the Group has secured 8 projects (including 4 projects secured in 1H 2012), commanding a total investment of RMB4.1 billion
  - Expanded businesses into new provinces: Zhejiang and Hainan Provinces
  - Consolidated its leading position in the industry
    - Laid a solid foundation for the next round of development



中國光大國際有限公司 China Everbright International Limited (股份編號 Stock code: 257)

## Results Highlights (3)

- Operating projects maintained a stable operation
  - 42 projects completed construction and started operation, contributing to operation service revenue of HK\$578 million, increased by 60%
  - Stable growth in the waste processing volume, electricity generation and waste water treatment volume
  - After trial operations and run-in periods, newly-operating projects will reach full load capacity and contribute higher profits



## **Results Highlights (4)**

- New heights of projects in construction
  - 20 projects under construction or in preparatory stage in 1H 2012
  - Commanding a total investment of RMB6.93 billion (Amounted to RMB5.31 billion after deduction of the biomass power generation projects of which the construction has been postponed)
  - New projects will gradually commence construction and hence increase revenue from construction service



中國光大國際有限公司 China Everbright International Limited (股份編號 Stock code: 257)

## **Results Highlights (5)**



- Completion of construction of the Equipment Manufacturing Centre
  - Has opened up another business sector for the Group
  - Has received a large number of orders
  - Marked the Group's success in enhancing the industry chain by expanding from downstream to mid-stream and up-stream





## **Results Highlights (6)**

- Benefitted from the favourable Government policies
  - Set the benchmark power tariff of waste-to-energy projects across the country at RMB0.65/kWh
  - The environmental protection equipment manufacturing project has received a special grant of RMB9.7 million from the Central Government
  - The Zhenjiang Waste-to-Energy Project (fully equipped with domestically manufactured equipment) has received a subsidy of RMB10 million within the Subsidy of the Budgetary Investment Plan from the Central Government
  - The leachate treatment project of the Suqian Waste-to-Energy Plant has received a subsidy of RMB 4 million within the Subsidy of the Budgetary
     Investment Plan from the Central Government
    - Other projects obtained tax refund and government subsidies amounted to approximately RMB7 million 9



中國光大國際有限公司 China Everbright International Limited (股份編號 Stock code: 257)

## **Results Highlights (7)**

- Transformed into a professional enterprise specializing in environmental protection businesses
  - Successfully disposed of the Fuzhou Qingzhou Bridge, the Group's only non-core business
  - Contributed to a considerable cash flow
  - Completely transformed towards energy efficiency and environmental protection businesses



## **Results Highlights (8)**



- Enhanced financial capability
  - In possession of abundant cash on hand, increased by 16% to HK\$2.2 billion
  - Maintained a reasonable gearing level and a healthy financial position
  - Broadened the financing channels and well-prepared for the accelerated development





中國光大國際有限公司 China Everbright International Limited (股份編號 Stock code: 257)

## **Results Highlights (9)**

- Consolidated the Group's leadership in the environmental protection industry
  - On 12 June 2012, CEO of the Company was honored as the "2010-2011 Man of the Year in China's Green Industry", an award organized by eight Government Ministries and Committees, most notably the Ministry of Environmental Protection of the PRC, which formally acknowledged the leadership of China Everbright International Limited within the industry





# **Financial Review**

光大國際 Everbright International

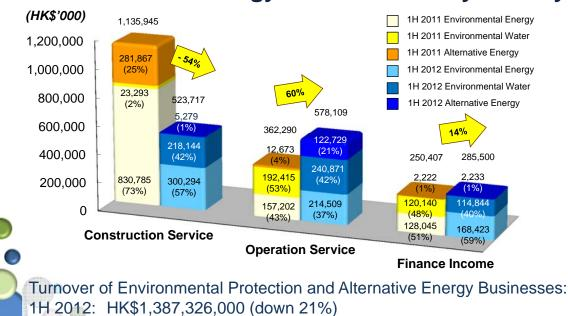
## **Financial Roview**

中國光大國際有限公司 China Everbright International Limited (股份編號 Stock code: 257)

| Financial Review |  |  |                                     | •            |        |    |
|------------------|--|--|-------------------------------------|--------------|--------|----|
|                  | (HK \$'000)                                |  | For the six months ended<br>30 June |              | Change |    |
|                  | 2012                                       |  | 2012                                | 2011         |        |    |
|                  | Turnover                                   |  | 1,387,552                           | 1,749,453    | (21%)  | •  |
|                  | Gross profit                               |  | 704,603                             | 646,425      | 9%     |    |
|                  | Gross margin                               |  | 51%                                 | 37%          | 14%    |    |
|                  | EBITDA on recurring basis                  |  | 681,728                             | 587,129      | 16%    |    |
|                  | Profit on discontinued operation           |  | 250,096                             | 41,173       | 507%   |    |
|                  | Profit attributable to equity shareholders |  | 605,148                             | 351,668      | 72%    |    |
|                  | Basic EPS                                  |  | HK16.46 cents                       | HK9.61 cents | 71%    |    |
|                  | Interim dividend per share                 |  | HK3 cents                           | HK2 cents    | 50%    | 14 |



Turnover Analysis of Environmental Protection and Alternative Energy Businesses – By Activity

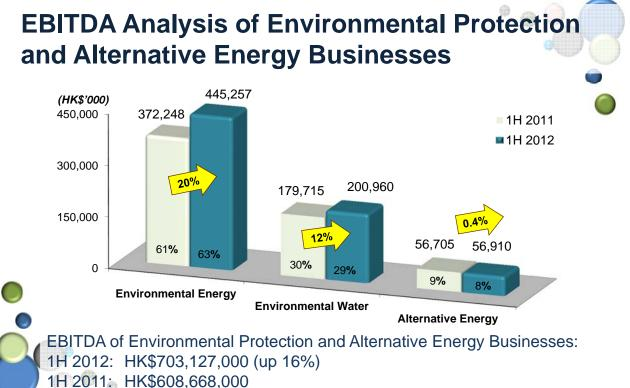


15



1H 2011: HK\$1,748,642,000

中國光大國際有限公司 China Everbright International Limited (股份編號 Stock code: 257)





Total:

## Profit on disposal of discontinued operation

Profit on disposal of subsidiaries:

Net profit up to the date of disposal:

HK\$209,768,000

HK\$40,328,000

HK\$250,096,000

- Fuzhou Qingzhou Bridge was the Group's only non-core business
- In May 2012, the Group entered into agreements with an independent third party for the disposal of its 80% interest in Fuzhou Qingzhou Bridge and the shareholder's loan at an aggregate consideration of approximately HK\$657,629,000

 The disposal strengthened the Group's cash position and facilitated the Group to expand and develop its core environmental protection business



中國光大國際有限公司 China Everbright International Limited (股份編號 Stock code: 257)



Profit attributable to shareholders for 1H 2012 increased by 72% to HK\$605,148,000 as compared with HK\$351,668,000 for 1H 2011

- Increase in EBITDA contribution of environmental protection and alternative energy businesses by 16% to HK\$703,127,000
- Recognition of profit on discontinued operation (net of tax) of HK\$250,096,000



# Key Financial Figures

|   | As at<br>30/06/2012 | As at<br>31/12/2011 | Change |    |
|---|---------------------|---------------------|--------|----|
| Total assets (HK\$ 'Mil)                              | 14,549              | 13,880              | 5%     |    |
| Total liabilities (HK\$ 'Mil)                         | 7,698               | 7,218               | 7%     |    |
| Shareholders' equity (HK\$ 'Mil)                      | 6,541               | 6,190               | 6%     |    |
| Cash on hand (HK\$ 'Mil)                              | 2,212               | 1,900               | 16%    |    |
| Current ratio (%)                                     | 154                 | 138                 | 16%    |    |
| Gearing ratio (%)<br>(Total liabilities/Total assets) | 53                  | 52                  | 1%     |    |
|   |                     |                     |        | 19 |



中國光大國際有限公司 China Everbright International Limited (股份編號 Stock code: 257)

## **Enhanced Financial Strength**

- As at 30 June 2012, the Group had cash on hand amounted to HK\$2.2 billion. The unutilized banking facilities amounted to HK\$1.7 billion (excluding the banking facilities under negotiation with policy banks). Total available financial resources amounted to HK\$3.9 billion.
- Maintaining a reasonable gearing level and healthy financial position
  - Reliable brand laying a solid foundation for next round of rapid development

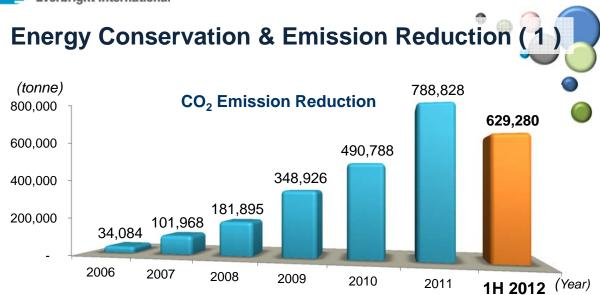


# Energy Conservation and Emission Reduction



中國光大國際有限公司 China Everbright International Limited

(股份編號 Stock code: 257)



In 1H 2012, generated green electricity of 615 million kWh, equivalent to coal saving of 246,000 tonnes and hence reduced  $CO_2$  emission of 629,000 tonnes. Since the operation of its first environmental protection project in 2005, the accumulated green electricity supply reached 2.93 billion kWh, equivalent to coal saving of 1.173 million tonnes and reduction of  $CO_2$  emission of approximately 2.576 million tonnes.



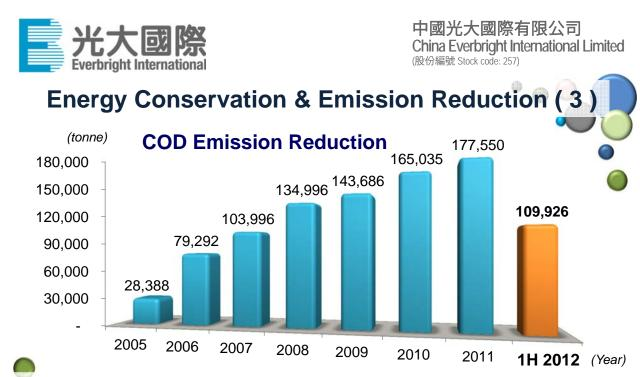


中國光大國際有限公司

1H 2012

(Year)

In 1H 2012, green electricity generated by waste-to-energy, methane-to-energy and biomass energy generation projects was 615 million kWh which fulfilled the electricity consumption of approximately 512,000 households. Since the operation of its first environmental protection project in 2005, the accumulated green electricity supply reached 2.93 billion kWh which fulfilled the electricity consumption of approximately 2.444 million households. 23



In 1H 2012, the Group treated waste water (including waste water treatment and leachate projects) of 254 million m<sup>3</sup> which reduced COD emission of approximately 110,000 tonnes. Since the operation of its first environmental protection project in 2005, the accumulated waste water treatment volume reached 2.40 billion m<sup>3</sup> and COD emission reduction was approximately 943,000 tonnes.



# **Business Overview**

- Environmental Energy
- Environmental Water
- Alternative Energy
- Environmental Protection
  Equipment Manufacturing
  - Environmental Protection Industrial Park

25



中國光大國際有限公司 China Everbright International Limited (股份編號 Stock code: 257)

# Environmental Energy (1)

Up till now, 9 waste-to-energy projects and 2 solid waste landfill projects are in operation



10 waste-to-energy projects and 3 solid waste landfill projects are under construction or in preparatory stage

Commanding a total investment of RMB9.475 billion





### Designed capacity

- annual household waste processing capacity of approximately 6.44 million tonnes
- annual on-grid electricity generation capacity of approximately 1.867 billion kWh
- other solid waste landfill capacity of approximately 1.448 million m<sup>3</sup>

27



中國光大國際有限公司 China Everbright International Limited (股份編號 Stock code: 257)

# Environmental Water (1)

- 17 waste water treatment projects and 2 reusable water projects are in operation
- 2 waste water treatment projects, 1 reusable water project and 1 surface water project are under construction or in preparatory stage
- Commanding a total investment of RMB3.587 billion









中國光大國際有限公司 China Everbright International Limited (股份編號 Stock code: 257)

# Alternative Energy (1)

6 methane-to-energy projects, 8 photovoltaic energy projects, 1 biomass power generation project and 1 waste water source heat pump project are in operation



 1 waste water source heat pump project is under construction and 5 biomass power generation projects have been secured

18 individual projects commanding a total investment of RMB2.855 billion



# Alternative Energy (2)

- Designed capacity annual agricultural waste treatment capacity of 1.643 million tonnes and annual electricity generation of 1.167 billion kWh, of which
  - Iandfill methane-to-energy: 27 million kWh
  - leachate methane-to-energy: 5.25 million kWh
  - ▶ sludge methane-to-energy: 7.3 million kWh
  - biomass power generation: 1.092 billion kWh of biomass power generation and 390,000 tonnes of biomass heat
    - photovoltaic energy: 35.51 million kWh

31



中國光大國際有限公司 China Everbright International Limited (股份編號 Stock code: 257)

# Environmental Equipment Manufacturing (1)

 Equipment Manufacturing Centre completed construction and entering into a new business sector



Enhancing the industry chain



## **Environmental Equipment Manufacturing (2**

- Entering a new business sector
  - Focusing on international high-end technology in order to tackle with the bottleneck caused by existing equipment constraints
  - Obtained approval for a subsidy of RMB9.7 million earmarked from the 2012 Strategic Emerging Industries Fund (Energy Conservation and Environmental Protection) by the National Development and Reform Commission (NDRC)
  - ▶ With large number of orders and reach full production capacity
    - Suitable for use in the PRC environmental protection market
    - Enhancing the industry chain by expanding from downstream to mid-stream



中國光大國際有限公司 China Everbright International Limited (股份編號 Stock code: 257)

## Environmental Equipment Manufacturing (3)

- Grate furnaces and automatic control systems for waste-toenergy plants (self-developed the 250-500 tonnes grate furnaces)
- R&D on the biomass water-cooling reciprocal grate furnace and automatic control system is underway
- Sludge "dehydration incineration" system
- Leachate treatment system
  - Emission purification system etc







中國光大國際有限公司 China Everbright International Limited (股份編號 Stock code: 257)





# Environmental Protection Engineering

- National High Tech Enterprise
- Obtained numerous national and provincial golden or silver awards for quality
- Possess the "Main Contractor for Municipal
  Public Works" License

20 projects are under construction or in the preparatory stage, commanding a historical high total investment of approximately RMB6.931 billion







中國光大國際有限公司 China Everbright International Limited (股份編號 Stock code: 257)

## **Corporate Positioning**

- High Starting Point
- Wider Horizon
- Stronger Cohesiveness
- Full Effort
- Steady Development
- Advanced Technology
- Excellent Quality
- Better Efficiency





- To become a business conglomerate which has integrated technology development, construction and operation management
- To become the leading player in the green environmental protection and alternative energy industries







**Environmental Energy (1)** 



### **Operating Projects:**

| Project Name  | Daily processing<br>capacity (tonne)   | Total Investment<br>(RMB'mil) |
|---|--|-------------------------------|
| Suzhou Waste-to-energy Project Phase I                  | 1,050                                  | 489                           |
| Suzhou Waste-to-energy Project Phase II                 | 1,000                                  | 450                           |
| Yixing Waste-to-energy Project Phase I                  | 500                                    | 238                           |
| Jiangyin Waste-to-energy Project Phase I                | 800                                    | 389                           |
| Jiangyin Waste-to-energy Project Phase II               | 400                                    | 205                           |
| Changzhou Waste-to-energy Project                       | 800                                    | 413                           |
| Zhenjiang Waste-to-energy Project                       | 1,000                                  | 414                           |
| Jinan Waste-to-energy Project                           | 2,000                                  | 901                           |
| Suqian Waste-to-energy Project                          | 600                                    | 324                           |
| Suzhou Industrial Solid Waste Landfill Project Phase I  | 142,000 m <sup>3</sup>                 | 78                            |
| Suzhou Industrial Solid Waste Landfill Project Phase II | 370,000 m <sup>3</sup>                 | 40                            |
| Sub-total   | 8,150 tonnes<br>512,000 m <sup>3</sup> | 3,941                         |



中國光大國際有限公司 China Everbright International Limited (股份編號 Stock code: 257)

## Environmental Energy (2)



| Project Name                             | Daily processing<br>capacity (tonne) | Total Investment<br>(RMB'mil) |  |
|--|--------------------------------------|-------------------------------|--|
| Suzhou Waste-to-energy Project Phase III | 1,500                                | 750                           |  |
| Yixing Waste-to-energy Project Phase II  | 300                                  | 151                           |  |
| Huidong Waste-to-energy Project          | 600                                  | 334                           |  |
| Nanjing Waste-to-energy Project          | 2,000                                | 1,030                         |  |
| Pizhou Waste-to-energy Project           | 600                                  | 330                           |  |
| Wujiang Waste-to-energy Project          | 1,500                                | 890                           |  |
| Ningbo Waste-to-energy Project           | 1,000                                | 560                           |  |
| Sub-total                                | 7,500 tonnes                         | 4,045                         |  |



## Environmental Energy (3)



Projects under construction or in preparatory stage:

| Project Name                                      | Daily processing<br>capacity (tonne)      | Total Investment<br>(RMB'mil) |
|---|---|-------------------------------|
| Sanya Waste-to-energy Project                     | 700                                       | 426                           |
| Boluo Waste-to-energy Project                     | 700                                       | 417                           |
| Shouguang Waste-to-energy Project                 | 600                                       | 338                           |
| Zhenjiang Industrial Solid Waste Landfill Project | 296,000 m <sup>3</sup>                    | 100                           |
| Suqian Hazardous Waste Landfill Project           | 340,000 m <sup>3</sup>                    | 99                            |
| Guanyun Hazardous Waste Landfill Project          | 300,000 m <sup>3</sup>                    | 109                           |
| Sub-total   | 2,000 tonnes<br>936,000 m <sup>3</sup>    | 1,489                         |
| Total for Environmental Energy                    | 17,650 tonnes<br>1,448,000 m <sup>3</sup> | 9,475                         |



中國光大國際有限公司 China Everbright International Limited (股份編號 Stock code: 257)

## Environmental Protection Industrial Park

| Industrial Park   |               | Investment<br>(RMB) | Expected no.<br>of projects |  |
|---|---------------|---------------------|-----------------------------|--|
| Suzhou Everbright National Demonstrat<br>Industrial Park  | ive Veinous   | 3.3 billion         | >10                         |  |
| Zhenjiang Environmental Protection Ind                    | ustrial Park  | 1.5 billion         | 6 – 8                       |  |
| Suqian Environmental Protection Indust                    | rial Park     | 1.6 billion         | 6 – 8                       |  |
| Changzhou Environmental Protection In                     | dustrial Park | 1 billion           | 9                           |  |
| Yantai Environmental Protection Industr                   | ial Park      | HK\$3-5 billion     | >10                         |  |
| Yixing Environmental Protection industri                  | al Park       | 2-3 billion         | >10                         |  |
| Nanjing Everbright National Demonstrat<br>Industrial Park | ive Veinous   | 4.2 billion         | >10                         |  |



# Environmental Water (1) Operating Projects:



| Project Name   | Daily waste water<br>treatment capacity<br>(m <sup>3</sup> ) | Total investment<br>(RMB 'mil) |
|--|--|--------------------------------|
| Qingdao Waste Water Treatment Project<br>(Haibohe Plant & Maidao Plant and upgrade project)                  | 220,000  | 356                            |
| Zibo Waste Water Treatment Project<br>(Southern & Northern Plants and upgrade project)                       | 250,000  | 354                            |
| Zibo High-tech Zone Waste Water Treatment Project  | 100,000  | 150                            |
| Jinan Waste Water Treatment Project<br>(Plant 1 & Plant 2 as well as upgrade and expansion<br>projects)      | 500,000  | 707                            |
| Jinan Licheng Waste Water Treatment Project (Plant 3)  | 100,000  | 138                            |
| Zibo Zhoucun Waste Water Treatment Project Phase I   | 40,000   | 70                             |
| Binzhou Boxing Waste Water Treatment Project<br>(Phase I, upgrade project and extension of Phase II project) | 60,000   | 85                             |
| Sub-total  | 1,270,000  | 1,860                          |



中國光大國際有限公司 China Everbright International Limited (股份編號 Stock code: 257)

## Environmental Water (2)

**Operating Projects:** 

| Project Name  | Daily waste water<br>treatment capacity (m <sup>3</sup> ) | Total investment<br>(RMB 'mil) |
|---|---|--------------------------------|
| Jiangyin Waste Water Treatment Project<br>(4 waste water treatment plants and upgrade projects) | 190,000   | 530                            |
| Jinan Xike Waste Water Treatment Project (Plant 4)  | 30,000  | 73                             |
| Ling County Plant 2 BOT Project   | 30,000  | 58                             |
| Ling County Plant 1 TOT Project   | 30,000  | 34                             |
| Zibo Reusable Water Project Phase I   | annual supply 1,750,000                                   | 44                             |
| Jinan Reusable Water Project  | annual supply 15,330,000                                  | 31                             |
| Sub-total   | 280,000<br>Annual reusable water<br>supply:<br>17,080,000 | 770                            |



## Environmental Water (3)

### **Transferred Project:**

| Project Name             | Daily waste water<br>treatment capacity (m³) | Total investment<br>(RMB 'mil) |
|--------------------------|--|--------------------------------|
| Xinyi BT Project Phase I | 10,000                                       | 63                             |
| Sub-total                | 10,000                                       | 63                             |





中國光大國際有限公司 China Everbright International Limited (股份編號 Stock code: 257)

| Environmental Water (4) • • •                |  |                                |  |
|--|--|--------------------------------|--|
| Project Name                                 | Daily waste water treatment<br>capacity (m³) | Total investment<br>(RMB 'mil) |  |
| Zibo Reusable Water Project Phase II         | annual reusable water supply:<br>1,750,000   | 11                             |  |
| Licheng Waste Water Treatment Plant Phase II | 100,000                                      | 195                            |  |
| Dezhou Nanyunhe Waste Water Treatment Plant  | 150,000                                      | 230                            |  |
| Jiangyin Reusable Water Project              | annual reusable water supply:<br>3,500,000   | 73                             |  |
| Xinyi Surface Water BT Project               | Daily surface water supply:<br>100,000       | 385                            |  |
|  | Daily waste water treatment:                 |                                |  |
|  | 250,000                                      |                                |  |
| Sub-total                                    | Annual reusable water supply:                | 894                            |  |
| Sub-total                                    | 5,250,000                                    | 094                            |  |
|  | Annual surface water supply:                 |                                |  |
|  | 36,500,000                                   |                                |  |
|  | Annual waste water treatment:                |                                |  |
|  | 657,000,000                                  |                                |  |
| Total fax Environmental Water                | Annual reusable water supply:                | 2 507                          |  |
| Total for Environmental Water                | 22,330,000                                   | 3,587                          |  |
|  | Annual surface water supply:                 |                                |  |
|  | 36,500,000                                   |                                |  |



### Alternative Energy (1)



### **Operating Projects:**

| Project Name  | Average annual<br>electricity generation<br>capacity (kWh) | Total investment (RMB 'mil)                          |
|---|--|--|
| Suzhou Landfill Methane-to-energy Project<br>Phase I  | 18,000,000   | 28   |
| Suzhou Landfill Methane-to-energy Project<br>Phase II | 9,000,000  | 13   |
| Qingdao Sludge Methane-to-energy Project              | 7,300,000  | including investment in<br>Qingdao Project           |
| Yixing Leachate Methane-to-energy Project             | 630,000  | including investment in<br>Yixing Project            |
| Changzhou Leachate Methane-to-energy<br>Project       | 2,730,000  | including investment in<br>Changzhou Project         |
| Jiangyin Leachate Methane-to-energy Project           | 1,890,000  | Including investment in<br>Jiangyin Project Phase II |
| Sub-total   | 39,550,000   | 41   |



### 中國光大國際有限公司 China Everbright International Limited (股份編號 Stock code: 257)

## Alternative Energy (2)



|   | Operating Projects:                                    |   |                                |
|---|--|---|--------------------------------|
|   | Project Name   | Average annual electricity generation capacity (kWh)    | Total investment<br>(RMB 'mil) |
|   | Shenzhen Rooftop Photovoltaic Energy Project           | 1,480,000   | 28                             |
|   | Zhenjiang Ground Photovoltaic Energy Project           | 4,059,000   | 73                             |
|   | Suqian Rooftop Photovoltaic Energy Project             | 2,205,000   | 53                             |
|   | Huaining Ground Photovoltaic Energy Project            | 2,170,000   | 51                             |
|   | German Ground Photovoltaic Energy Project              | 3,612,000   | 68                             |
|   | Suqian Rooftop Photovoltaic Energy Project<br>Phase II | 6,198,000   | 142                            |
|   | Changzhou Rooftop Photovoltaic Energy Project          | 4,113,000   | 79                             |
|   | Zhenjiang Rooftop Photovoltaic Energy Project          | 11,680,000  | 236                            |
|   | Dangshan Biomass Power Generation Project              | 184,000,000   | 312                            |
| _ | Zibo Waste Water Source Heat Pump Project<br>Phase I   | Service area: 125,000 m <sup>2</sup>                    | 58                             |
|   | Sub-total  | 219,517,000 kWh<br>Service area: 125,000 m <sup>2</sup> | 1,100                          |



۲

0

## Alternative Energy (3)

| Projects in preparatory stage:           |  |                                |
|--|--|--------------------------------|
| Project Name                             | Average annual electricity<br>generation capacity (kWh)  | Total investment<br>(RMB 'mil) |
| Zibo Ceramic Park Heat Pump Project      | Service area: 187,000 m <sup>2</sup>   | 93                             |
| Xinyi Biomass Power Generation Project   | 184,000,000  | 321                            |
| Shuyang Biomass Cogeneration Project     | Electricity: 172,250,000<br>Heat: 390,000 tonnes   | 340                            |
| Linyi Biomass Power Generation Project   | 184,000,000  | 320                            |
| Laiyang Biomass Power Generation Project | 184,000,000  | 320                            |
| Hanshan Biomass Power Generation Project | 184,000,000  | 320                            |
| Sub-total                                | Electricity: 908,250,000<br>Service area: 187,000 m <sup>2</sup><br>Heat: 390,000 tonnes       | 1,714                          |
| Total for Alternative Energy             | Electricity: 1,167,317,000 kWh<br>Service area: 312,000 m <sup>2</sup><br>Heat: 390,000 tonnes | 2,855                          |





中國光大國際有限公司 China Everbright International Limited (股份編號 Stock code: 257)

## Alternative Energy (4)

Wind Power Projects under assessment:

| Project Name                               | Average annual electricity generation capacity (kWh) | Total investment<br>(RMB 'mil) |
|--|--|--------------------------------|
| Muping Wind Power Project                  | 35,000,000   | 200                            |
| Ningwu Zhaojiashan Wind Power Project      | 101,000,000  | 432                            |
| Ningwu Changfangshan Wind Power<br>Project | 98,000,000   | 442                            |
| Ningwu Tangjiashan Wind Power Project      | 95,000,000   | 437                            |
| Total                                      | 329,000,000  | 1,511                          |

Note: No investment has been made in any of these wind power projects.

